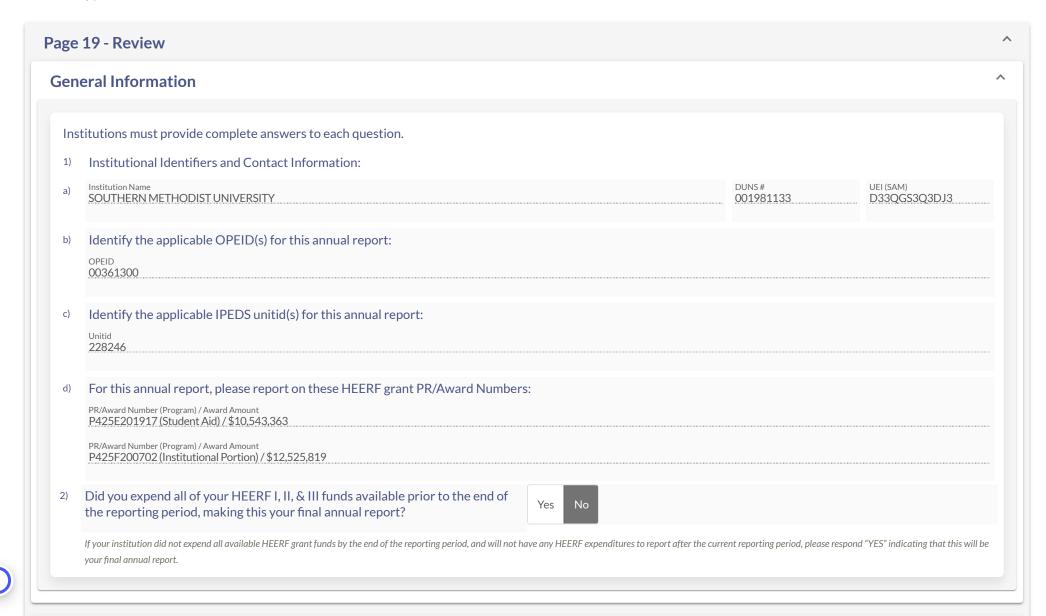
ESF / ESF Reporting / HEER - 001981133 - Year Three - Page 19 - Review

# **HEER**

Recipient Reporting Data Collection - Year Three

**Submitted:** ebarry@smu.edu - 3/22/2023, 1:32:41 PM



Websites

Submitted

3)	Reporting on institution websites:
a)	HEERF quarterly reporting webpage URL:  Quarterly Reporting URL  https://www.smu.edu/EnrollmentServices/financialaid/HEERF/HEERF-Annual-Reports
b)	Student and Institutional Portion Reporting: Provide all active website URLs posted by your campus, or by the institution on behalf of your campus(es), as required by the public posting requirement from the May 13, 2021 notice in the Federal Register <sup>2</sup> for the student and institutional portion including any active URLs that provide archived information. <sup>3</sup> Student and Institutional Portion URL https://www.smu.edu/EnrollmentServices/financialaid/HEERF/HEERF-Annual-Reports;
	Student and Institutional Portion URL https://www.smu.edu/EnrollmentServices/financialaid/HEERF/HEERF-I-CARES  Student and Institutional Portion URL https://www.smu.edu/EnrollmentServices/financialaid/HEERF/HEERF-II-CRRSAA
	Student and Institutional Portion URL https://www.smu.edu/EnrollmentServices/financialaid/HEERF/HEERF-III-ARP  Student and Institutional Portion URL https://www.smu.edu/EnrollmentServices/financialaid/HEERF/HEERF-FAQs
	<sup>2</sup> See https://www.federalregister.gov/d/2021-10196 <sup>3</sup> Include active landing/portal page(s) for quarterly reporting webpage(s). In addition, report any active quarterly reporting webpage(s) not referenced or linked from landing or portal pages including those that were published prior to quarterly reporting guidance (https://www2.ed.gov/about/offices/list/ope/heerfquarterlyreport2022.pdf)

## **How Aid Helped**

- 4) How has HEERF helped your institution and your students?
- a) HEERF enabled my institution to continue offering planned programs (i.e., programs of study listed in our course catalog) that were at risk of discontinuation due to pandemic-related factors

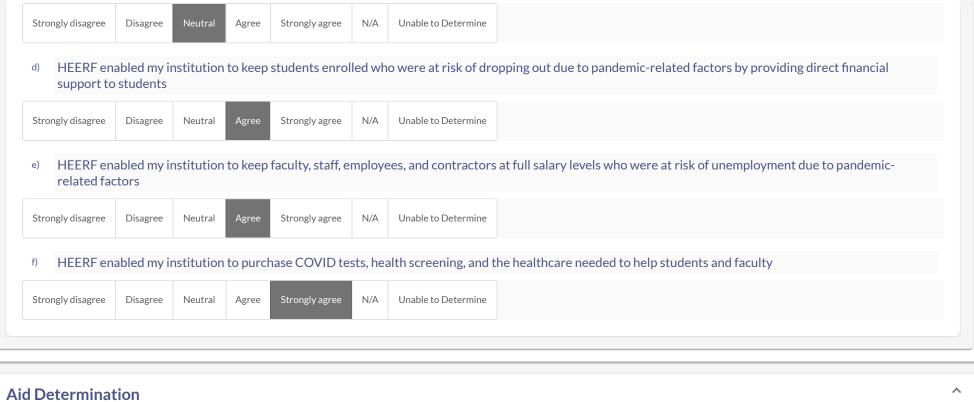
Strongly disagree Disagree Neutral Agree Strongly agree N/A Unable to Determine

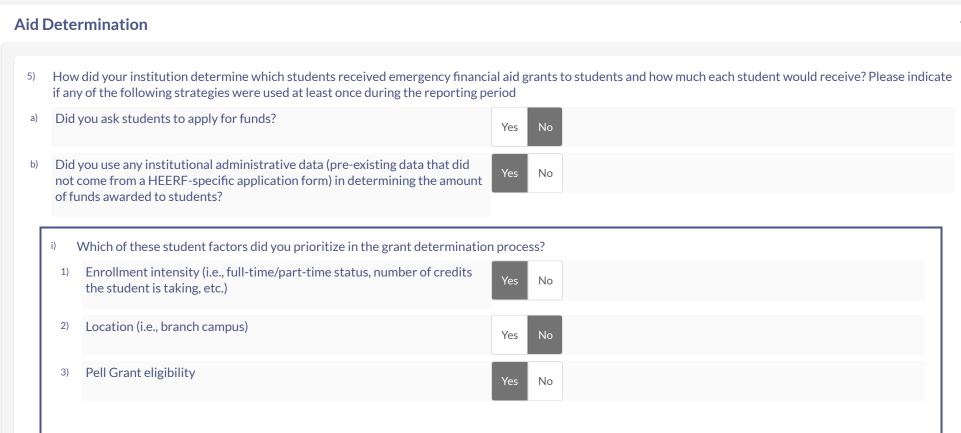
HEERF enabled my institution to keep student net prices similar to pre-pandemic levels

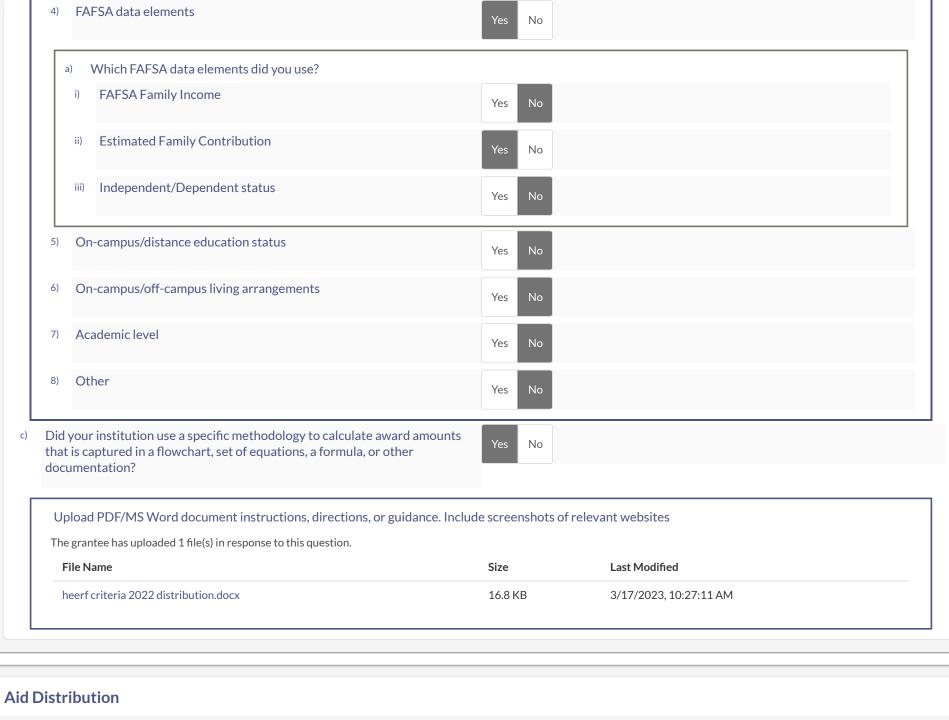
Strongly disagree Disagree Neutral Agree Strongly agree N/A Unable to Determine

Net price refers to costs covered by students and their families and is calculated by adding tuition, fees, books, supplies, and living costs and subtracting grant and/or scholarship aid (e.g., Pell grants, school-based grants, merit scholarships)

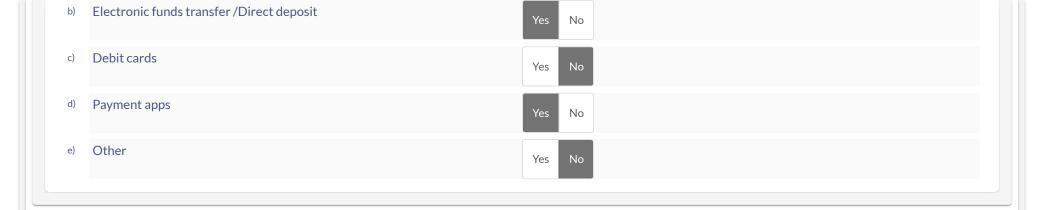
c) HEERF enabled my institution to keep students enrolled by providing them with electronic devices and Internet access







# 6) How did your institution distribute the emergency financial aid grants to students? a) Checks Yes No



# **Emergency Grants - Guidance**

7) Did your institution provide any instructions, directions, or guidance to students (e.g., FAQs) about the emergency financial aid grants upon disbursement?



Upload PDF/MS Word document instructions, directions, or guidance. Include screenshots of relevant websites

The grantee has uploaded 3 file(s) in response to this question.

File Name	Size	Last Modified
heerf block ii recipient information page.pdf	1.5 MB	3/17/2023, 11:30:23 AM
heerf highpoint message.pdf	620.3 KB	3/17/2023, 11:30:23 AM
heerf how-to-accept-funds-in-quickpay.pdf	294.4 KB	3/17/2023, 11:30:23 AM

#### **Emergency Grants - Counts, Student, and Institution Funds**

- 8) What percentage of students received emergency grants and how much did students receive in emergency grants by fund type and student type?

  Note: Institutions must provide complete answers to each question.
- a) Complete the following table:

When IPEDS definitions apply (categories labeled with "(IPEDS categories)" in the form), use the same category for each student that is used to report to IPEDS. For the second and third annual HEERF reports (reporting on calendar years 2021 and 2022 in early 2022 and early 2023 respectively), if a student is not reported to IPEDS, for example because they are not enrolled for credit in courses that could lead to an award, then report that student under "Students not categorized in IPEDS." In the fourth, and fifth annual HEERF reports "Students not categorized in IPEDS" will no longer be an option in the form and institutions will need to track all of their students (regardless of if they would be included in IPEDS enrollment counts) and categorize them using the IPEDS classification methodology

**Emergency Financial Aid Grants Awarded to Students**: Report only disbursements related to Emergency Financial Aid Grants including using those grants to satisfy outstanding accounts. Any disbursements unrelated to Emergency Financial Aid Grants should not be included in the reported expenditures

	Undergraduate <sub>6</sub> full-time <sub>8</sub> Pell grant recipients <sub>9</sub>	Undergraduate <sub>6</sub> full-time <sub>8</sub> Non- Pell grant recipients <sub>10</sub>	Undergraduate <sub>6</sub> part-time Pell grant recipients	Undergraduate <sub>6</sub> part-time Non- Pell grant recipients	Graduate full- time recipients	Graduate part-time recipients	Other <sub>7</sub>	Total
Number of Students How many students were enrolled? (unduplicated count for the reporting period)	Number 1,128	Number 7,161	Number 22	Number 257	Number 4,586	Number 2,390	Number O	Total 15,544
Number of HEERF Student Recipients - Emergency Grants to Students (unduplicated) How many students received HEERF emergency financial aid grants? (unduplicated across all HEERF sections)	Number 96	Number 195	Number 5	Number 5	Number 253	Number 96	Number O	Total 650
HEERF (a)(1) Student Aid Portion Amount Disbursed What was the amount disbursed directly to students as Emergency Financial Aid Grants?	Amount \$ 252,400.00	Amount \$ 202,000.00	Amount \$ 9,000.00	Amount \$4,000.00	Amount \$437,000.00	Amount \$ 178,203.00	Amount \$0.00	Total \$1,082,603.00
HEERF (a)(1) Student Aid Portion Amount Disbursed What was the amount of Emergency Financial Aid Grants applied to satisfy student's outstanding account balance upon receiving affirmative written consent from students to do so? If funds were not used for this purpose, report \$0. Include only amounts that benefited students who directly received Emergency Financial Aid Grants.	Amount \$ 0.00	Amount \$ 0.00	Amount \$ 0.00	Amount \$0.00	Amount \$0.00	Amount \$ 0.00	Amount \$0.00	Total \$0.00
HEERF (a)(1) Institutional Portion Amount Disbursed What was the amount disbursed directly to students as Emergency Financial Aid Grants?	Amount \$ 9,000.00	Amount \$ 126,000.00	Amount \$ 2,000.00	Amount \$4,000.00	Amount \$ 92,500.00	Amount \$ 30,370.00	Amount \$ 0.00	Total \$263,870.00

	Undergraduate <sub>6</sub> full-time <sub>8</sub> Pell grant recipients <sub>9</sub>	Undergraduate <sub>6</sub> full-time <sub>8</sub> Non- Pell grant recipients <sub>10</sub>	Undergraduate <sub>6</sub> part-time Pell grant recipients	Undergraduate <sub>6</sub> part-time Non- Pell grant recipients	Graduate full- time recipients	Graduate part-time recipients	Other <sub>7</sub>	Total
HEERF (a)(1) Institutional Portion Amount Disbursed What was the amount of Emergency Financial Aid Grants applied to satisfy student's outstanding account balances upon receiving affirmative written consent from students to do so? If funds were not used for this purpose, report \$0. Include only amounts that benefited students who directly received Emergency Financial Aid Grants. If funds were used to discharge account balances as lost revenue using institutional funds without affirmative written consent, do not report here, report in 9b as unpaid student accounts receivable or other student account debts.	Amount \$0.00	Amount \$ 0.00	Amount \$ 0.00	Amount \$ 0.00	Amount \$ 0.00	Amount \$ 0.00	Amount \$ 0.00	Total \$0.00

<sup>&</sup>lt;sup>6</sup>For students in both undergraduate and graduate categories, classify as a graduate student.

## Emergency Grants - (a)(2), (a)(3), and (a)(4) Funds

Your institution did not receive an award from these programs.

### **Emergency Grants - Min/Max, Calculated Totals, and Averages**

What percentage of students received emergency grants and how much did students receive in emergency grants by fund type and student type?

Note: Institutions must provide complete answers to each question.

 $<sup>^{7}</sup> Students\ that\ are\ not\ considered\ undergraduate\ or\ graduate\ students, for\ example, non-credit\ students.$ 

<sup>&</sup>lt;sup>8</sup>For students who had multiple enrollment intensities, classify as full-time.

<sup>&</sup>lt;sup>9</sup>Designate the student as a Pell grant recipient if the student was a Pell grant recipient at any time within the applicable reporting period.

<sup>&</sup>lt;sup>10</sup>Includes non-FAFSA filers.

#### a) Complete the following table:

When IPEDS definitions apply (categories labeled with "(IPEDS categories)" in the form), use the same category for each student that is used to report to IPEDS. For the second and third annual HEERF reports (reporting on calendar years 2021 and 2022 in early 2022 and early 2023 respectively), if a student is not reported to IPEDS, for example because they are not enrolled for credit in courses that could lead to an award, then report that student under "Students not categorized in IPEDS." In the third, fourth, and fifth annual HEERF reports "Students not categorized in IPEDS" will no longer be an option in the form and institutions will need to track all of their students (regardless of if they would be included in IPEDS enrollment counts) and categorize them using the IPEDS classification methodology

**Emergency Financial Aid Grants Awarded to Students**: Report only disbursements related to Emergency Financial Aid Grants including using those grants to satisfy outstanding accounts. Any disbursements unrelated to Emergency Financial Aid Grants should not be included in the reported expenditures

	Undergraduate <sub>6</sub> full-time <sub>8</sub> Pell grant recipients <sub>9</sub>	Undergraduate <sub>6</sub> full-time <sub>8</sub> Non- Pell grant recipients <sub>10</sub>	Undergraduate <sub>6</sub> part-time Pell grant recipients	Undergraduate <sub>6</sub> part-time Non- Pell grant recipients	Graduate full- time recipients	Graduate part-time recipients	Other <sub>7</sub>	Total
Minimum and maximum award Minimum (non-zero amount) combined (combined across HEERF funds) amount awarded to any one student who received any HEERF funds.	Amount \$1,000.00	Amount \$ 1,000.00	Amount \$ 1,000.00	Amount \$ 2,000.00	Amount \$1,000.00	Amount \$ 1,000.00	Amount \$ 0.00	Overall Minimum \$1,000.00
Minimum and maximum award Maximum combined (combined across HEERF funds) amount awarded to any one student who received any HEERF funds.	Amount \$6,400.00	Amount \$2,000.00	Amount \$ 3,000.00	Amount \$ 2,000.00	Amount \$3,000.00	Amount \$4,094.00	Amount \$0.00	Overall Maximum \$6,400.00
HEERF Amount of Grants Disbursed What was the amount of grants disbursed to students through all HEERF funds?	Amount \$261,400.00	Amount \$328,000.00	Amount \$11,000.00	Amount \$8,000.00	Amount \$529,500.00	Amount \$208,573.00	Amount \$0.00	Total \$1,346,473.00
Average HEERF Amount Awarded Among students who received HEERF emergency financial aid grants, what was the average award amount per student?	Amount \$2,722.92	Amount \$1,682.05	Amount \$2,200.00	Amount \$1,600.00	Amount \$2,092.89	Amount \$2,172.64	Amount	Total \$2,071.50

 $<sup>^6\</sup>mbox{For}$  students in both undergraduate and graduate categories, classify as a graduate student.

 $<sup>^{7}</sup>$ Students that are not considered undergraduate or graduate students, for example, non-credit students.

<sup>&</sup>lt;sup>8</sup>For students who had multiple enrollment intensities, classify as full-time.

<sup>&</sup>lt;sup>9</sup>Designate the student as a Pell grant recipient if the student was a Pell grant recipient at any time within the applicable reporting period.

<sup>&</sup>lt;sup>10</sup>Includes non-FAFSA filers.

	8)	What percentage of students received emergency grants and how much did students receive in emergency grants by fund type and student type?  Note: Institutions must provide complete answers to each question.	
	b)	Among the students enrolled in your institution, how many were NOT Title IV eligible throughout their enrollment during the reporting period?  Enrolled Students Not Eligible  1,312	
		Based on the Department's Final Regulations issued on May 14, 2021 (86 FR 26608, available at https://www.federalregister.gov/d/2021-10190), students are not required to be eligible for Title IV student financial aid in order to receive HEERF emergency financial aid grants. Title IV eligibility for this question is based on the number of students for whom the institution has received an Institutional Student Information Record (ISIR) plus the number of students who completed any alternative form developed by the institution. In reporting these data, students should be classified as Title IV eligible if they were determined to be Title IV eligible at any point during the reporting period.	
	i)	The percentage of students enrolled in your institution who were NOT Title IV eligible throughout their enrollment during the reporting period is Percentage of Enrolled Students Not Eligible 8.44%	
	c)	Among students who received emergency financial aid grants, how many were NOT Title IV eligible throughout their enrollment during the reporting period?  Students Not Eligible Who Received Grants 3	
	i)	The percentage of students who received emergency financial aid grants who were not Title IV eligible throughout their enrollment during the reporting period is  Percentage of Students Not Eligible Who Received Grants 0.46%	
Eı	nei	rgency Grants - Race/Ethnicity	^
	8)	What percentage of students received emergency grants and how much did students receive in emergency grants by fund type and student type?  Note: Institutions must provide complete answers to each question.	
	d)	What number of students were enrolled, what number received emergency grants, and how much grant aid did the students receive by IPEDS race/ethnicity categories?	

**Enrolled student count** 

(unduplicated)

Count

33

Race/Ethnicity (IPEDS categories)

American Indian or Alaska Native

Number of students who

received at least one

**Emergency Financial Aid** 

Grant (unduplicated)

Number

What was the total amount

of Emergency Financial Aid

Grants disbursed to

students through all HEERF

funds?

Amount

\$3,500.00

Average HEERF Amount

Awarded

Amount

\$1,750.00

d) What number of students were enrolled, what number received emergency grants, and how much grant aid did the students receive by IPEDS race/ethnicity categories?

Race/Ethnicity (IPEDS categories)	Enrolled student count (unduplicated)	Number of students who received at least one Emergency Financial Aid Grant (unduplicated)	What was the total amount of Emergency Financial Aid Grants disbursed to students through all HEERF funds?	Average HEERF Amount Awarded
Asian	Count 1,208	Number 56	Amount \$ 118,000.00	Amount \$2,107.14
Black or African American	Count 1,077	Number 122	Amount \$ 265,900.00	Amount \$2,179.51
Hispanic/Latino	Count 2,131	Number 151	Amount \$ 312,770.00	Amount \$2,071.32
Native Hawaiian or Other Pacific Islander	Count 13	Number 2	Amount \$ 3,000.00	Amount \$1,500.00
White	Count 8,882	Number 279	Amount \$ 557,803.00	Amount \$1,999.29
Two or more races	Count 614	Number 25	Amount \$ 49,500.00	Amount \$1,980.00
Race/ethnicity unknown	Count 274	Number 13	Amount \$ 29,000.00	Amount \$2,230.77
Nonresident alien	Count 1,312	Number 3	Amount \$7,000.00	Amount \$2,333.33
Students not categorized in IPEDS	Count 0	Number 0	Amount \$ 0.00	Amount

- 8) What percentage of students received emergency grants and how much did students receive in emergency grants by fund type and student type?

  Note: Institutions must provide complete answers to each question.
- e) What number of students were enrolled, what number received emergency grants, and how much grant aid did the students receive by IPEDS gender categories?

Gender/Age (IPEDS categories)	Enrolled student count (unduplicated)	Number of students who received at least one Emergency Financial Aid Grant (unduplicated)	What was the total amount of grants disbursed to students through all HEERF funds?	Average HEERF Amount Awarded
Men	Count 7,901	Number 299	Amount \$ 609,579.00	Amount \$2,038.73
Women	Count 7,643	Number 351	Amount \$ 736,894.00	Amount \$2,099.41
Students not categorized in IPEDS	Count O	Number O	Amount \$ 0.00	Amount

What number of students were enrolled, what number received emergency grants and how much grant aid did the students receive by IPEDS age categories?

Institutions should follow IPEDS Fall enrollment guidelines (https://nces.ed.gov/ipeds/use-the-data/survey-components/8/fall-enrollment) for when to capture a student's age. For example, institutions operating on a traditional academic year calendar (semester, trimester, quarter, or 4-1-4) report Fall enrollment as of the institution's official fall reporting date or October 15. Institutions operating on a calendar that differs by program or that enrolls students on a continuous basis (referred to as program reporters) report Fall enrollment as students enrolled any time during the period August 1 and October 31.

Ages 25 and older	Count 5,114	Number 286	Amount \$ 591,573.00	Amount \$2,068.44
Ages 24 and younger	Count 10,430	Number 364	Amount \$ 754,900.00	Amount \$2,073.90
Age not available in administrative records (e.g., IPEDS, FAFSA, etc.)	Count O	Number O	Amount \$ 0.00	Amaunt

### **Institutional Expenditures**

- 9) Institutional expenditures
- a) Provide the total amount of HEERF funds expended during the reporting period on each of the following categories:

Providing additional Emergency Final	ncial Aid Grants to students.	
Amount in (a)(1) institutional dollars \$263,870.00	Amount in (a)(2) dollars, if applicable \$0.00	Amount in (a)(3) dollars, if applicable \$0.00
Explanatory Notes		
Using Emergency Financial Aid Grant	s to cover student outstanding account balances for	costs such as debt forgiveness, room, board, tuition, or fees.
Amount in (a)(1) institutional dollars \$0.00	Amount in (a)(2) dollars, if applicable \$0.00	Amount in (a)(3) dollars, if applicable \$0.00
Explanatory Notes		//-
Indirect cost recovery/facilities and a	dministrative costs charged on the grants.	
Amount in (a)(1) institutional dollars \$ 0.00	Amount in (a)(2) dollars, if applicable	Amount in (a)(3) dollars, if applicable \$
Explanatory Notes		/-
Covering the cost of providing addition	onal technology hardware to students, such as laptop	os or tablets, or covering the added cost of technology fees.
Amount in (a)(1) institutional dollars \$ 0.00	Amount in (a)(2) dollars, if applicable \$	Amount in (a)(3) dollars, if applicable \$
Explanatory Notes		
Providing or subsidizing the costs of h	nigh-speed internet to students or faculty to transition	on to an online environment.
Amount in (a)(1) institutional dollars \$ 0.00	Amount in (a)(2) dollars, if applicable	Amount in (a)(3) dollars, if applicable \$
Explanatory Notes		
		//-

Subsidizing off-campus housing costs due to dormitory closures or decisions to limit housing to one student per room; subsidizing housing costs to reduce housing density; paying for hotels or other off-campus housing for students who need to be isolated; paying travel expenses for students who need to

Amount in (a)(1) institutional dollars  \$ 0.00	Amount in (a)(2) dollars, if applicable \$	Amount in (a)(3) dollars, if applicable \$
Explanatory Notes		
Subsidizing food service to reduce density in eating social distancing.	g facilities, to provide pre-packaged mea	als, or to add hours to food service operations to accommodate
Amount in (a)(1) institutional dollars \$ 0.00	Amount in (a)(2) dollars, if applicable \$	Amount in (a)(3) dollars, if applicable \$
Explanatory Notes		11
Costs related to operating additional class sections operations.	s to enable social distancing, such as tho	se for hiring more instructors and increasing campus hours of
Amount in (a)(1) institutional dollars \$ 0.00	Amount in (a)(2) dollars, if applicable \$	Amount in (a)(3) dollars, if applicable \$
Explanatory Notes		
ALN 84.425J; T84.425K; 84.425L; 84.425M). Specifically, IHEs that re	law by President Biden on March 15, 2022, expanded the eceived HEERF (a)(2) grant funds now may expend them or y renovations, construction, or real property projects sup	e allowable uses of funds for IHEs that received funds under the HEERF (a)(2) programs on the acquisition of real property, renovations, or construction related to preventing, ported by HEERF (a)(2) grant funds, grantees must receive approval for the project from the
Amount in (a)(2) dollars, if applicable		
Purchasing, leasing, or renting additional instructions students sharing equipment or supplies during a si		oratory equipment or computers) to reduce the number of disinfection between uses.
Amount in (a)(1) institutional dollars \$ 0.00	Amount in (a)(2) dollars, if applicable \$	Amount in (a)(3) dollars, if applicable \$
Explanatory Notes		

Purchasing faculty and staff training in responsibilities.	online instruction; or paying additional funds to sta	aff who are providing training in addition to their regular job
Amount in (a)(1) institutional dollars \$ 0.00	Amount in (a)(2) dollars, if applicable \$	Amount in (a)(3) dollars, if applicable \$
Explanatory Notes		
Purchasing, leasing, or renting addition networks to parking lots or public spac		ng, or upgrading campus wi-fi access or extending open
Amount in (a)(1) institutional dollars \$ 0.00	Amount in (a)(2) dollars, if applicable \$	Amount in (a)(3) dollars, if applicable
Explanatory Notes		
	es to monitor and suppress coronavirus in accordance the extent that campus safety and operations were not evidence-based,	
Amount in (a)(1) institutional dollars \$ 0.00	Amount in (a)(2) dollars, if applicable	Amount in (a)(3) dollars, if applicable
Explanatory Notes		
	l aid applicants about the opportunity to receive a f t, or other circumstances, described in section 479A	financial aid adjustment due to the recent unemployment of a A of the Higher Education Act of 1965.
amount in (a)(1) institutional dollars	Amount in (a)(2) dollars, if applicable	Amount in (a)(3) dollars, if applicable
Explanatory Notes		
Replacing lost revenue from all sources Please see the Department's HEERF Lost Revenue FAQs	5. s (March 19, 2021) for more information regarding what may be appropri	iately included in an estimate of lost revenue.
Amount in (a)(1) institutional dollars \$ 297,549.00	Amount in (a)(2) dollars, if applicable	Amount in (a)(3) dollars, if applicable \$

Other Uses of (a)(1) Institutional Portion funds.  Amount in (a)(1) institutional dollars			
\$ 0.00			
Explanatory Notes			11
Other uses of (a)(2) or (a)(3) funds, if applicable.			
	Amount in (a)(2) dollars, if applicable \$	Amount in (a)(3) dollars, if applicable \$	
Explanatory Notes			
Annual Institutional Expenditures for each Progr	ram		
Amount in (a)(1) institutional dollars \$562,319.00	Amount in (a)(2) dollars, if applicable \$0.00	Amount in (a)(3) dollars, if applicable \$0.00	
Total of Institutional Annual Expenditures			
Amount in all institutional dollars \$562,319.00			



Estimated Amount \$297,549.00

Summer terms and camps	Auxiliary services sources	Cancelled ancillary events	Disruption of food service
Estimated Amount \$0.00	Estimated Amount \$0.00	Estimated Amount \$ 0.00	Estimated Amount \$0.00
Dormitory services  Estimated Amount \$ 0.00	Childcare services  Estimated Amount \$0.00	Use of facilities or venues, including external events such as weddings, receptions, or conferences (other than facilities associated with sectarian instruction or religious worship)  Estimated Amount \$0.00	Bookstore revenue  Estimated Amount \$0.00
Parking revenue	Lease revenue	Royalties	Other operating revenue
Estimated Amount \$ 0.00	Estimated Amount \$0.00	Estimated Amount \$ 0.00	Estimated Amount \$ 0.00
Total (a)(1) lost revenue funds	Total (a)(2) lost revenue funds	Total (a)(3) lost revenue funds	TOTAL LOST REVENUE HEERF
\$ 297,549.00	\$	\$	\$297,549.00
			Estimated amounts need to sum to amounts reported in 9a
Briefly describe the "other operating	revenue" reported above:		
Brief description			
			-li-

## **Enrollment - Academic**

10) Provide the unduplicated count of students who were enrolled at least once as a degree/certificate seeking student within the reporting period and their enrollment status at the end reporting period. The three statuses (completed, withdrawn, and still enrolled) need to add up to the total number of students enrolled.

	Number of degree/certificate seeking students	Number of degree/certificate seeking students who completed a program at your institution during the reporting period	Number of degree/certificate seeking students who did not complete during the reporting period but were still enrolled at your institution (i.e., last enrollment record at the end of the reporting period is not a withdraw record)	Number of degree/certificate seeking students who did not complete and withdrew from your institution (i.e., no completion record during the reporting period and the last enrollment record at the end of the reporting period is a withdraw record)
Academic level UNDERGRADUATE STUDENTS For students in both undergraduate and graduate categories, classify as a graduate student	Number	Number	Number	Number
	8,568	1,450	7,028	90
Academic level GRADUATE STUDENTS For students in both undergraduate and graduate categories, classify as a graduate student	Number	Number	Number	Number
	6,976	2,291	4,592	93
Pell grant status (undergraduates only) PELL GRANT RECIPIENTS Designate the student as a Pell grant recipient if the student was a Pell grant recipient at any time within the applicable reporting period	Number	Number	Number	Number
	1,150	166	970	14
Pell grant status (undergraduates only) NON-PELL GRANT RECIPIENTS  Designate the student as a Pell grant recipient if the student was a Pell grant recipient at any time within the applicable reporting period	Number	Number	Number	Number
	7,418	1,284	6,058	76
Enrollment intensity PART-TIME For students who had multiple enrollment intensities, classify as full-time	Number 2,669	Number 997	Number 1,602	Number 70
Enrollment intensity FULL-TIME For students who had multiple enrollment intensities, classify as full-time	Number 12,875	Number 2,744	Number 10,018	Number 113

^

 $\wedge$ 

Provide the unduplicated count of students who were enrolled at least once as a degree/certificate seeking student within the reporting period and their enrollment status at the end reporting period. The three statuses (completed, withdrawn, and still enrolled) need to add up to the total number of students enrolled.

## Enrollment status for all degree/certificate-seeking students for the current reporting period

a) Complete the following table for the applicable reporting period

	Number of degree/certificate seeking students	Number of degree/certificate seeking students who completed a program at your institution during the reporting period	Number of degree/certificate seeking students who did not complete during the reporting period but were still enrolled at your institution (i.e., last enrollment record at the end of the reporting period is not a withdraw record)	Number of degree/certificate seeking students who did not complete and withdrew from your institution (i.e., no completion record during the reporting period and the last enrollment record at the end of the reporting period is a withdraw record)
Race/ethnicity (IPEDS categories) AMERICAN INDIAN OR ALASKA NATIVE	Number 33	Number 6	Number 26	Number 1
Race/ethnicity (IPEDS categories) ASIAN	Number 1,208	Number 266	Number 929	Number 13
Race/ethnicity (IPEDS categories) BLACK OR AFRICAN AMERICAN	Number 1,077	Number 239	Number 808	Number 30
Race/ethnicity (IPEDS categories) HISPANIC/LATINO	Number 2,131	Number 475	Number 1,630	Number 26
Race/ethnicity (IPEDS categories) NATIVE HAWAIIAN OR OTHER PACIFIC ISLANDER	Number 13	Number 5	Number 7	Number 1
Race/ethnicity (IPEDS categories) WHITE				

Race/ethnicity (IPEDS categories) TWO OR MORE RACES	Number 8,882 Number 614	Number 2,158 Number 140	Number 6,626 Number 465	Number 98 Number 9
Race/ethnicity (IPEDS categories) RACE/ETHNICITY UNKNOWN	Number 274	Number 35	Number 238	Number 1
Race/ethnicity (IPEDS categories) NONRESIDENT ALIEN	Number 1,312	Number 417	Number 891	Number 4

## Enrollment - Gender/Age

Provide the unduplicated count of students who were enrolled at least once as a degree/certificate seeking student within the reporting period and their enrollment status at the end reporting period. The three statuses (completed, withdrawn, and still enrolled) need to add up to the total number of students enrolled.

## Enrollment status for all degree/certificate-seeking students for the current reporting period

Complete the following table for the applicable reporting period

	Number of degree/certificate seeking students	Number of degree/certificate seeking students who completed a program at your institution during the reporting period	Number of degree/certificate seeking students who did not complete during the reporting period but were still enrolled at your institution (i.e., last enrollment record at the end of the reporting period is not a withdraw record)	Number of degree/certificate seeking students who did not complete and withdrew from your institution (i.e., no completion record during the reporting period and the last enrollment record at the end of the reporting period is a withdraw record)
Gender (IPEDS categories) WOMEN	Number 7,643	Number 1,767	Number 5,805	Number 71

Gender (IPEDS categories) MEN	Number 7,901	Number 1,974	Number 5,815	Number 112
Age (IPEDS categories) AGES 25 AND OLDER	Number 5,114	Number 1,764	Number 3,265	Number 85
Age (IPEDS categories) AGES 24 AND YOUNGER	Number	Number	Number	Number
	10,430	1,977	8,355	98
Age (IPEDS categories) AGE NOT AVAILABLE IN ADMINISTRATIVE RECORDS (E.G., IPEDS, FAFSA, ETC.)	Number	Number	Number	Number
	O	O	O	O

#### **FTE Positions**

Provide the number of full-time equivalent (FTE) positions as of the listed reporting dates by IPEDS categories. (The number of FTE positions includes all staff regardless of whether the position is funded by Federal, State, local, or other funds—including instructional and non-instructional staff and contractors—and equals the sum of the number of full-time positions plus the full-time equivalent of the number of part-time positions).

#### Instructional Staff

An occupational category that is comprised of staff who are either: 1) Primarily Instruction or 2) Instruction combined with research and/or public service. The intent of the Instructional Staff category is to include all individuals whose primary occupation includes instruction at the institution.

Full-time equivalent (FTE) positions as of November 1,2022

874.87

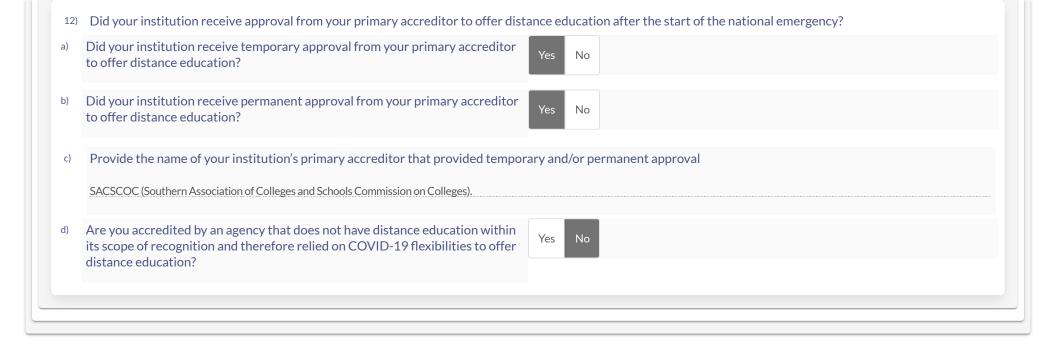
Non-Instructional Staff

Full-time equivalent (FTE) positions as of November 1, 2022

1.653.65

**Accreditor Approval** 





Website Policies | API Documentation | Glossary | About the Data | Grantee Help | Data Download

ED.gov