# ■ExamSoft

### **Importing Answers**

When this feature is enabled for an account, users are able to provide Scantron® exams to their Exam Takers. Answer files can be quickly imported into the ExamSoft system. All answer files will be included in the analytical reports provided through ExamSoft.

### Set up Scantron Exam

1. Navigate to the Assessments tab.

2. Select the desired assessment.


#### 3. Click Export/Print.

4. To print exams, select Exam Taker.

5. Select **Scantron Format** from the dropdown menu and number of versions.

#### 6. Click **Print/Export Exam**.

ONLY True/False, Multiple Choice, Multiple Selection, and/or Fill in the Blank (FITB) questions can be imported. If using a bubble sheet with more than one section for FITB questions or a bubble sheet that does not have an option to bubble in multiple versions, you should NOT generate multiple versions of the exam.





1

#### Importing Answers

1. Use your current software program (i.e. Remark, Score IT, Scantron®, Apperson) to export the raw data as a .csv file.

2. Open the exported .csv file in Excel.

3. Check to make sure the columns are in the following correct order WITHOUT any header rows:

	А	В	С	D	E	F	G
1	Barnes02303	С		Α	Α	\$9.21	music therapy
2	Jones05632	Α		В	В	\$9.21	music therapy
3	Smith98450	В		В	С	\$11.33	modern medicine

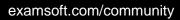
A	B	C	D	E	
8976543	A		AB	В	

- Column A: Student ID (can be alpha-numeric).
- Column B: Test Form Version.
- Column C: Empty Column (blank) .
- Column D: Student Answers to Question 1.

Α	В	C	D	E
8976543	Α		Answer1a Answer1b	Answer2



.



# ■ExamSoft

### **Importing Answers**

• Column E: Student Answers to Question 2

(and so forth).

- 4. Save as **.csv** file.
- 5. Select a specific posting.
- 6. Click Import Answers.

When importing FITB answers, up to 25 characters can be imported. The ONLY special

Contents	Exam Taker Activity	Import Answers	Adjust Scoring				
Import A	nswers - Scantron,	Excel, etc.					
only upload fo	• your file as a comma separate r one posting at a time. tructions • Sample File	d (csv) file before importing	g. You can				
Posting:							
Course:	N/A						
Instructor:	N/A						
Upload File:		Browse	0				
	Next						

characters allowed include: period, \$, %, <, < , -, +, space.

- 7. Upload the answer file and click Next.
- 8. At the Import Validation screen, click



### Continue.

9. Select the Exam Takers to import and click

Import Selected Rows. Any errors appear in red.

10. An import confirmation screen will appear. Any errors will be noted in red.



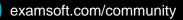
# ■ExamSoft

### **Importing Answers**

		tare later Activity	-	Adverters	- 44	of Sortig	-	dis Friendst.	- Prop	and proved		Sumr	mary o	f Item	s Importe	bd	
npo	et Exam	Taker Ansa	wer Validat	lion								Posti	ng ID:			129922	
ingly	data to De	nghágðinait neres í se ngþingsinni neres fur om frærs, nættlinnig í	twice adjustments	a la pese bi	and det							Cours	_			Biology 342	
-	101		109411														
-			100g 317									Instru	uctor;			Cassidy, Deanne	
-	w.,		Canada De														
	4	Date Tales	Case Marine									Impo	rted fil	e:		scantron.txt	
10.	-	Canonia Channes			-							Suga	anti	the loss	ported:	8 exam takers	View Report
н.	-	Flori, Sarine			4				4			aucu	caalu	ny nu	porteu.	o chain takers	view report
я.	ment .	Wat Distant	1		5							Faile	d Imp	orte:		2 exam takers	View Report
	aloutle.				*							rane	a mip	ores.		2 CART GROTS	view respon
	This same	Party States	offs sufficiently	a part of t	-	Die Adress	al de par	and that are	out the set	and the spine	-				. 1	}	
2	-	Parson Midow										A				5 2	
æ.,	-	Party, Torna	=		ε.	4.					ε.	A.,		ε.		f	
8	been .	Manager, Hyperb			4	۵.					1.6.					1	
Б.	-	Natu-Falen	*	*					4							1	
	A Boatte	of aphaditas an	and) from option	about index th	to spream a	# 185.852 B	ETH ARE DN	ack box to ex-	erartis the	answer No. In	This start	a take				2 S	
	-	General Cody						- R									

Common Import Errors	Resolutions
Exam Taker is not currently	Enroll Exam Taker in course
registered for this course.	and upload answer file again.
Scantron upload has	Check box to overwrite the
already been uploaded into	previous answer file.
the system.	
Exam Taker selected an	Look at red asterisk to see
answer for an item that was	which distractor is not
not available.	available. Choose to accept
	the answer file for this exam
	taker with error or not.
Exam Taker's FITB	Look at red asterisk to see
response is greater than 25	FITB response. Choose
characters	whether or not to import
	truncated response.
You can always choose to run a	a Download Error Report by

selecting that button.



4